

-






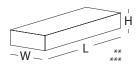




JJB

TL60





L 327 W 102 H 50 MM

*Specifications:

Weight: 3 Kg Strength: Above 75 Kg/Cm2 Water absorption: < 18%

Coverage per sq.ft. (10mm joint):

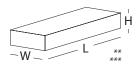
4" Wall - 4.6 pcs. 9" Wall - 9.3 pcs. 1 m2 - 50 pcs. 1 m3 - 441.5 pcs.





TL61





L 327 W 102 H 50 MM

*Specifications:

Weight: 3 Kg Strength: Above 75 Kg/Cm2 Water absorption: < 18%

Coverage per sq.ft. (10mm joint):

4" Wall - 4.59 pcs. 9" Wall - 9.38 pcs. 1 m2 - 49.46 pcs. 1 m3 - 441.57 pcs.

*Specifications are indicative, buyers are requested to undertake tests in accredited laboratories to verify suitability of bricks for particular application. **Individual bricks may vary dimensionaly this is natural charatecristic of fired clay products and is catered for in relevant Indian Standard. ***Dimensions are subject to change without prior notice, before ordering/designing buyers are encouraged to inquire about prevailing sizes and quantities available.

JJB

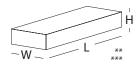




Traditional Linear

TL62





L 327 W 102 H 50 MM

*Specifications:

Weight: 3 Kg Strength: Above 75 Kg/Cm2 Water absorption: < 18%


Coverage per sq.ft. (10mm joint):


4" Wall - 4.59 pcs. 9" Wall - 9.38 pcs. 1 m2 - 49.46 pcs. 1 m3 - 441.57 pcs.





TL63 LINEAR WARSAW PINK





L 327 W 102 H 50 MM

*Specifications:

Weight: 3 Kg Strength: Above 75 Kg/Cm2 Water absorption: < 18%

Coverage per sq.ft. (10mm joint):

4" Wall - 4.59 pcs. 9" Wall - 9.38 pcs. 1 m2 - 49.56 pcs. 1 m3 - 441.57 pcs.

*Specifications are indicative, buyers are requested to undertake tests in accredited laboratories to verify suitability of bricks for particular application. **Individual bricks may vary dimensionaly this is natural charatecristic of fired clay products and is catered for in relevant Indian Standard. ***Dimensions are subject to change without prior notice, before ordering/designing buyers are encouraged to inquire about prevailing sizes and quantities available.


JJB

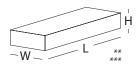




Traditional Linear

TL64 LINEAR FARMHOUSE BLEND





L 327 W 102 H 50 MM

*Specifications:

Weight: 3 Kg Strength: Above 75 Kg/Cm2 Water absorption: < 18%

Coverage per sq.ft. (10mm joint):


4" Wall - 4.59 pcs. 9" Wall - 9.38 pcs. 1 m2 - 49.56 pcs. 1 m3 - 441.57 pcs.






Traditional Linear

TL65 LINEAR VINCENT YELLOW MULTI





L 327 W 102 H 50 MM

*Specifications:

Weight: 3 Kg Strength: Above 75 Kg/Cm2 Water absorption: < 18%

Coverage per sq.ft. (10mm joint):

4" Wall - 4.59 pcs. 9" Wall - 9.38 pcs. 1 m2 - 49.56 pcs. 1 m3 - 441.57 pcs.

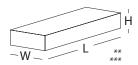




Traditional Linear

TL66 LINEAR CAMBRIDGE BUFF





L 327 W 102 H 50 MM

*Specifications:

Weight: 3 Kg Strength: Above 75 Kg/Cm2 Water absorption: < 18%

Coverage per sq.ft. (10mm joint):

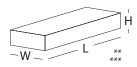
4" Wall - 4.59 pcs. 9" Wall - 9.38 pcs. 1 m2 - 49.56 pcs. 1 m3 - 441.57 pcs.





TL67 LINEAR VINCENT YELLOW





L 327 W 102 H 50 MM

*Specifications:

Weight: 3 Kg Strength: Above 75 Kg/Cm2 Water absorption: < 18%

Coverage per sq.ft. (10mm joint):


4" Wall - 4.59 pcs. 9" Wall - 9.38 pcs. 1 m2 - 49.56 pcs. 1 m3 - 441.57 pcs.






Traditional Linear

TL68 LINEAR BRAMPTON BROWN





L 327 W 102 H 50 MM

*Specifications:

Weight: 3 Kg Strength: Above 75 Kg/Cm2 Water absorption: < 18%

Coverage per sq.ft. (10mm joint):

4" Wall - 4.59 pcs. 9" Wall - 9.38 pcs. 1 m2 - 49.56 pcs. 1 m3 - 441.57 pcs.

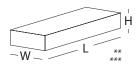




Traditional Linear

TL69 LINEAR PHOENIX GREY





L 327 W 102 H 50 MM

*Specifications:

Weight: 3 Kg Strength: Above 75 Kg/Cm2 Water absorption: < 18%

Coverage per sq.ft. (10mm joint):


4" Wall - 4.59 pcs. 9" Wall - 9.38 pcs. 1 m2 - 49.56 pcs. 1 m3 - 441.57 pcs.

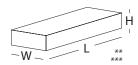




Traditional Linear

TL70 LINEAR GRAPHITE





L 327 W 102 H 50 MM

*Specifications:

Weight: 3 Kg Strength: Above 75 Kg/Cm2 Water absorption: < 18%

Coverage per sq.ft. (10mm joint):

4" Wall - 4.59 pcs. 9" Wall - 9.38 pcs. 1 m2 - 49.56 pcs. 1 m3 - 441.57 pcs.






Traditional Linear

TL71 LINEAR LHASA WHITE





L 327 W 102 H 50 MM

*Specifications:

Weight: 3 Kg Strength: Above 75 Kg/Cm2 Water absorption: < 18%

Coverage per sq.ft. (10mm joint):

4" Wall - 4.59 pcs. 9" Wall - 9.38 pcs. 1 m2 - 49.56 pcs. 1 m3 - 441.57 pcs.






Traditional Linear

TL72 LINEAR MANCHESTER RED





L 327 W 102 H 50 MM

*Specifications:

Weight: 3 Kg Strength: Above 75 Kg/Cm2 Water absorption: < 18%

Coverage per sq.ft. (10mm joint):

4" Wall - 4.59 pcs. 9" Wall - 9.38 pcs. 1 m2 - 49.56 pcs. 1 m3 - 441.57 pcs.






Traditional Linear

TL73 LINEAR ASHDOWN MULTI





L 327 W 102 H 50 MM

*Specifications:

Weight: 3 Kg Strength: Above 75 Kg/Cm2 Water absorption: < 18%

Coverage per sq.ft. (10mm joint):

4" Wall - 4.59 pcs. 9" Wall - 9.38 pcs. 1 m2 - 49.56 pcs. 1 m3 - 441.57 pcs.






Traditional Linear







L 327 W 102 H 50 MM

*Specifications:

Weight: 3 Kg Strength: Above 75 Kg/Cm2 Water absorption: < 18%

Coverage per sq.ft. (10mm joint):

4" Wall - 4.59 pcs. 9" Wall - 9.38 pcs. 1 m2 - 49.56 pcs. 1 m3 - 441.57 pcs.






Traditional Linear

TL75





L 327 W 102 H 50 MM

*Specifications:

Weight: 3 Kg Strength: Above 75 Kg/Cm2 Water absorption: < 18%

Coverage per sq.ft. (10mm joint):

4" Wall - 4.59 pcs. 9" Wall - 9.38 pcs. 1 m2 - 49.56 pcs. 1 m3 - 441.57 pcs.






Traditional Linear

TL76 BURNT WOOD LINEAR





L 327 W 102 H 50 MM

*Specifications:

Weight: 3 Kg Strength: Above 75 Kg/Cm2 Water absorption: < 18%

Coverage per sq.ft. (10mm joint):

4" Wall - 4.59 pcs. 9" Wall - 9.38 pcs. 1 m2 - 49.56 pcs. 1 m3 - 441.57 pcs.







Ahmedabad | Bengaluru | Godhra | Hyderabad | Ludhiana | Pune | Rajkot | Vadodara

Upcoming Stores: Indore, Nashik, Surat & Delhi



The Brick Store - Vadodara

Jay Jalaram Brick Works 3rd Floor, MSA House GIPCL Circle, Sama Vadodara - 390008 Gujarat, India Cell: +91 9328381220 +91 7069006101 Email: brc@jjb.co.in

Brick Factory:

Jay Jalaram Brick Works Near Main RTO Office Godhra - 389001 Gujarat, India Cell: +91 7570975709 +91 7069006101 +91 8799305626 Email: sales@jjb.co.in



quality is our way of life